Data Sheet | Item Number: 221-2535

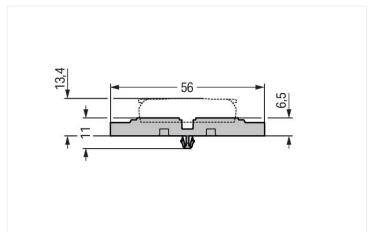
Mounting carrier; 5-way; for inline splicing connector with lever; with snap-in mounting to the starter of the

ting foot; gray

https://www.wago.com/221-2535







Color: ■ gray

Physical data	
Width	47.8 mm / 1.882 inches
Height from the surface	6.5 mm / 0.256 inches
Depth	56 mm / 2.205 inches

Material data	
Note (material data)	Information on material specifications can be found here
Color	gray
Fire load	0.232 MJ
Weight	7.7 g

EC002848
EC002848
25 (5) pcs
Box
CN
4066966120011
39269097900

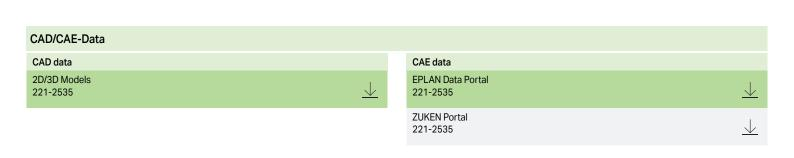
Environmental Product Compliance RoHS Compliance Status Compliant, No Exemption

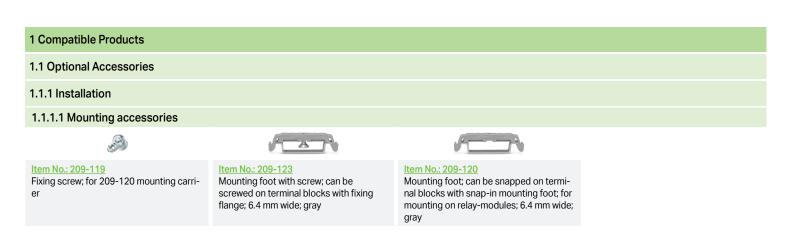
Data Sheet | Item Number: 221-2535

https://www.wago.com/221-2535



Downloads Environmental Product Compliance Compliance Search Environmental Product Compliance 221-2535





1.1.2 Marking

1.1.2.1 Marking strip

<u>Item No.: 210-834</u>

Marking strips; on reel; 5 mm wide; plain; Self-adhesive; white

Installation Notes

Installation



Place the inline splicing connector on the carrier in front of the mounting position.



Push the connector to the center position until it snaps into place.



Mounting carrier without strain relief – snapped onto DIN-rail

Data Sheet | Item Number: 221-2535

https://www.wago.com/221-2535





Various combinations of 1- to 5-connector mounting carriers are possible via side-by-side latching mechanism.

Strain relief



3-pole mounting carrier with strain relief

Subject to changes. Please also observe the further product documentation!