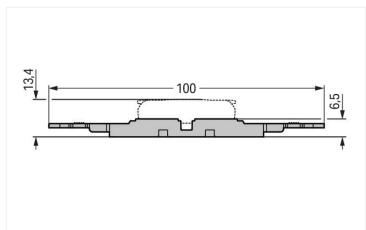
Data Sheet | Item Number: 221-2505

Mounting carrier with strain relief; 5-way; for inline splicing connector with lever; for screw mounting; gray

1/45

https://www.wago.com/221-2505





Color: ■ gray

| Physical data | |
|-------------------------|------------------------|
| Width | 47.8 mm / 1.882 inches |
| Height from the surface | 6.5 mm / 0.256 inches |
| Depth | 100 mm / 3.937 inches |

| Material data | |
|----------------------|--|
| Note (material data) | Information on material specifications can be found here |
| Color | gray |
| Fire load | 0.305 MJ |
| Weight | 10.2 g |

| Commercial data | |
|-----------------------|---------------|
| ETIM 8.0 | EC002848 |
| ETIM 7.0 | EC002848 |
| PU (SPU) | 25 (5) pcs |
| Packaging type | Box |
| Country of origin | CN |
| GTIN | 4066966119862 |
| Customs tariff number | 39269097900 |

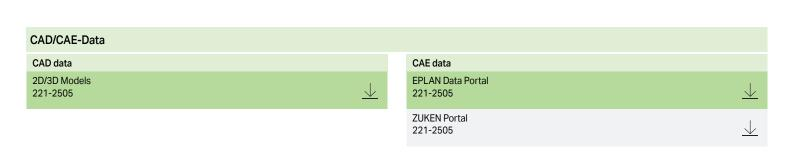
| Environmental Product Compliance | |
|----------------------------------|-------------------------|
| RoHS Compliance Status | Compliant, No Exemption |

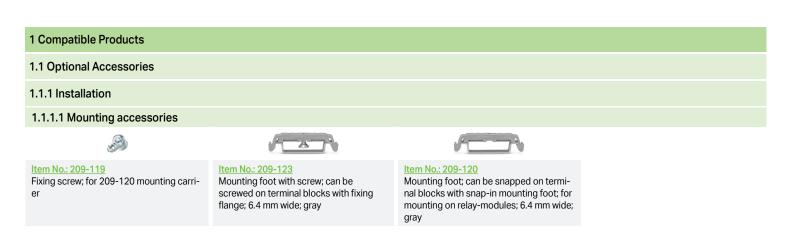
Data Sheet | Item Number: 221-2505

https://www.wago.com/221-2505



Downloads Environmental Product Compliance Compliance Search Environmental Product Compliance 221-2505





1.1.2 Marking

1.1.2.1 Marking strip

Item No.: 210-834

Marking strips; on reel; 5 mm wide; plain; Self-adhesive; white

Installation Notes

Installation



Place the inline splicing connector on the carrier in front of the mounting position.



Push the connector to the center position until it snaps into place.



Mounting carrier without strain relief – snapped onto DIN-rail

Data Sheet | Item Number: 221-2505

https://www.wago.com/221-2505





Various combinations of 1- to 5-connector mounting carriers are possible via side-by-side latching mechanism.

Strain relief



3-pole mounting carrier with strain relief

 $\label{thm:condition} \textbf{Subject to changes. Please also observe the further product documentation!}$